SLPESD3V3S1BA-N

Transient Voltage Suppressors for ESD protection

DESCRIPTION

The SLPESD3V3S1BA-N is designed to protect voltage sensitive components from ESD and transient voltage events. Excellent clamping capability, low leakage, and fast response time, make these parts ideal for ESD protection on designs where board space is at a premium.

This device has been specifically designed to protect sensitive components which are connected to data and transmission lines from overvoltage caused by ESD (electrostatic discharge), CDE (Cable Discharge Events), and EFT (electrical fast transients).

FEATURES

♦IEC61000-4-2 (ESD) ±30kV (Air),

±30kV (Contact)

♦IEC61000-4-4 (EFT) 40A (5/50ηs)

♦Peak power dissipation: 60W (8/20µs)

♦Protects one I/O line

♦Low clamping voltage

♦Working voltages : 3.3V

♦Low leakage current

MACHANICAL DATA

♦SOD-523 package

♦ Flammability Rating: UL 94V-0

♦ High temperature soldering guaranteed: 260°C/10s

♦ Packaging: Tape and Reel

♦Reel size: 7 inch

ORDERING INFORMATION

♦ Device: SLPESD3V3S1BA-N

♦Package: SOD-523

♦ Marking: 3C ∞


♦ Material: Halogen free♦ Packing: Tape & Reel♦ Output the manager of a 2000

♦ Quantity per reel: 3,000pcs

APPLICATIONS

- ♦ Cell Phone Handsets and Accessories
- ♦ Microprocessor based equipment
- ♦ Personal Digital Assistants (PDA's)
- ♦ Notebooks, Desktops, and Servers
- ♦ Portable Instrumentation
- ♦ Networking and Telecom
- ♦ Serial and Parallel Ports
- \diamond Peripherals

PIN CONFIGURATION



PACKAGE OUTLINE





SLPESD3V3S1BA-N

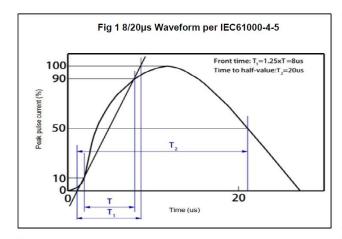
Transient Voltage Suppressors for ESD protection

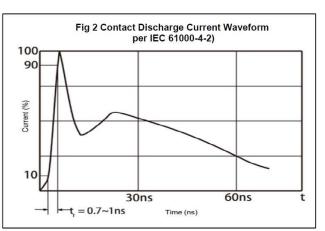
ABSOLUTE MAXIMUM RATING							
Symbol	Parameter	Value	Units				
V _{ESD}	ESD per IEC 61000-4-2 (Contact) ESD per IEC 61000-4-2 (Air)	±30 ±30	kV				
P _{PP}	Peak Pulse Power (8/20µs)	60	W				
T _{OPT}	Operating Temperature	-40~150	°C				
T _{STG}	Storage Temperature	-40~150	°C				

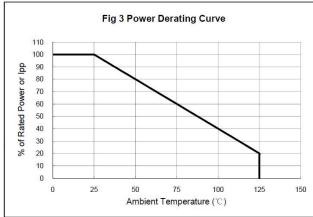
ELECTRICAL CHARACTERISTICS (Tamb=25°C)								
Symbol	Parameter	Test Condition	Min	Тур	Max	Units		
V_{RWM}	Reverse Working Voltage				3.3	V		
V_{BR}	Reverse Breakdown Voltage	I _T = 1mA	3.6			V		
I _R	Reverse Leakage Current	V _{RWM} = 3.3V			1.0	μΑ		
V _C	Clamping Voltage	$I_{PP} = 1A, t_p = 8/20 \mu s$			6.5	V		
V _C	Clamping Voltage	$I_{PPmax} = 5A$, $t_p = 8/20 \mu s$			12.0	V		
V _{CTLP}	TLP Clamping Voltage	I_{PP} = 16A IEC61000-4-2 Level 4 equivalent (\pm 8kV Contact, \pm 15kV Air)		9		V		
CJ	Junction Capacitance	$V_R = 0V$, $f = 1MHz$			16.5	pF		

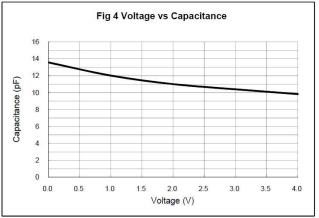


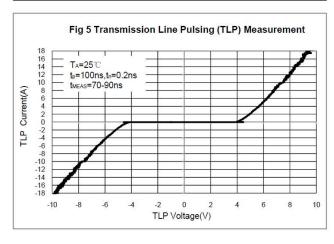
ELECTRICAL CHARACTERISTICS CURVE

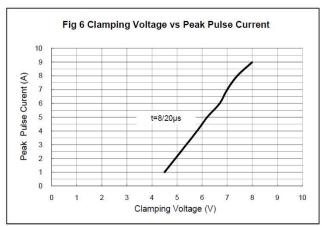












SLPESD3V3S1BA-N

